





Go straight to the heart: Accelerate and feel your adrenaline surge.

Ride the growing wave of power and excitement.



Take a deep breath: Experience calm in the eye of the storm.

Your interaction with the world flashing by is precise and assured.



Share the excitement:

There's ample space for friends and their dreams. An inviting environment deepens comfort and heightens pleasure.

PERFORMANCE (IS200t)

TURBOCHARGED PASSION

PERFORMANCE

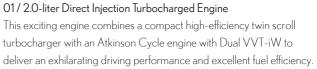
The Lexus IS delivers much more than a boost of power.

An all-new turbocharged engine brings greater levels of horsepower, torque, and efficiency. When combined with an intelligent Drive Mode Selector, high performance disc brakes, and carefully detailed aerodynamics, spirited driving just became more dynamic.



02 / 8-speed Sport Direct Shift A/T

The 8-speed Automatic Transmission gives better off-the-line acceleration for low gears while the top gears reduce engine speed for better fuel economy.



To realize optimum combustion, the innovative D-4ST features both direct and port injectors. This helps generate high torque from low through to high RPM ranges, high level responsiveness, as well as enhancing fuel economy.*

* VVT-iW: Variable Valve Timing-intelligent Wide. D-4ST: Direct injection 4 stroke gasoline engine Superior version with Turbo.



03 / Drive Mode Selector

It integrates control of multiple systems so you can tune the performance of the IS to suit your driving style. Selecting Eco Mode changes the engine output, throttle control and air conditioning characteristics required for fuel-efficient eco-driving. Sport/Sport S+ Mode refines the powertrain settings and amount of EPS (Electric Power Steering) steering assist for excellent acceleration and sports steering feel. In addition, Sport S+ Mode refines the powertrain and chassis settings for dynamic sports driving.



An idling stop function, which turns off the engine when the vehicle comes to a complete halt for ensuring excellent fuel efficiency.



Careful attention devoted to aerodynamics contributes to the fuel-efficient performance and guiet comfort of the cabin, even in high-speed driving. Aero stabilizing fins on the front doorframe covers and rear combination lamps contribute to handling stability and road tracking performance, while the aero stabilizing fins on the underbody covers help smooth airflow from front to rear under the car, further reducing drag.







TECHNOLOGY

FIRMLY DRIVEN

TECHNOLOGY

The Lexus IS confidently translates exhilaration into action.

Driver-friendliness in any condition is maximized by coupling an agile and stable suspension system with a rigid yet lightweight chassis. An 8-speed Sport Direct Shift with paddle shifters further refine the interaction between driver and car.



Suspension

A key component of the IS's exhilarating sports driving performance is a suspension system that is both agile yet stable, inspiring confidence with superb grip and excellent response to steering input. To achieve these demanding and very sports driver-friendly characteristics, each element of the double wishbone front suspension was fine-tuned, and the stabilizer refined to provide superb steering response and feel, helping to reduce roll while cornering, and contributing to ride comfort. The multi-link rear suspension was fine-tuned to realize excellent grip performance and steering response, and the coil springs and shock absorbers mounted separately to provide efficient shock absorption and excellent ride comfort. At the same time, its intelligent layout helps realize ample space in the luggage compartment.



HIGH RIGIDITY

Chassis

The unseen foundation of the IS's direct and engaging sports handling, stability and ride comfort is a high rigidity body structure. To achieve the balance of light weight with excellent rigidity that makes this sports performance possible, it required the adoption of innovative production techniques. They include the extensive use of body adhesives which enables the joining of panels over an extended area, and laser screw welding. In combination with the use of hot-stamped and high-tensile steel sheeting for reinforcement and critical components, the result is a lightweight chassis with outstanding rigidity and vibration damping characteristics. It provides an excellent foundation for the agile responsive handling and smooth ride that shape the IS's sports driving pleasure.

SPORTING RESPONSE

Disc Brakes

High performance ventilated disc brakes on all four wheels provide the quick, smooth and linear braking expected of a Lexus sports sedan. High friction brake pads further contribute to the excellent stopping power and braking feel. The use of lightweight aluminum for brake components helps to reduce weight, contributing to fuel efficiency.

EXTERIOR FEATURES



01 / Multiple LED Headlamps

DRL (Daytime Running Lamp) featuring the distinctive Lexus L-shaped arrowhead styling, contribute to the eye-catching sporty face of the IS. At night, the energy-efficient LED lamps produce a high quantity of light for excellent visibility. (Applicable for IS 300h only)



02 / Single LED Headlamps

The multiple LED headlamps and independent LED The LED headlamps feature a single-lamp projector The dynamic design of the rear combination lamps that can switch between low and high beam, and an forms a sharp line from the rear wheels to the rear auto-leveling system which keeps the irradiation axis constant. While driving during the day, the LED DRL increases recognition by oncoming vehicles and vehicles driving ahead. (Applicable for IS 200t Premium, IS 200t Luxury & IS 200t F SPORT only)



03 / LED Rear Combination Lamps

of the car, and echoes the Lexus L-shaped styling of the headlamps. The energy-efficient LED tail and brake lamps provide bright clear signaling.



PURPOSEFUL

EXTRAVAGANCE

The Lexus IS perfectly matches practicality and luxury.

From the outside and all the way in, expect to find nothing short of pure craftsmanship. Light the way with Lexus L-shaped lamps, be informed with a 10.3-inch Electro Multi-Vision dashboard display, control with ease using Remote Touch, and simply enjoy so much more.



04 / 18-inch Aluminum Wheels

This unique mesh design is made of 20 individual spokes that extend from the outer edges of the rim and connect with each other at the middle. What you end up with is 10 Lexus L-styled Yspokes, each inspired by the convergence of performance and luxury into one outstanding package.

(Applicable for IS 200t Luxury only)



05 / 17-inch Aluminum Wheels

This elegant five twisted twin-spoke design produces a feeling of depth that changes expression when viewed from different angles. It promises an inspiring and dynamic drive every time you approach your car. (Applicable for IS 200t Premium & IS 300h only)

INTERIOR FEATURES













Multimedia Coordination Function

This function coordinates the display of information from the multimedia systems on the High Resolution 10.3-inch EMV (Electro Multi-Vision) display in the center of the instrument panel and the 4.2-inch TFT (Thin Film Transistor) multi-information display in the center of the meter cluster. For convenience and easy control, audio system, incoming mobile calls, and some navigation information on the EMV display can be displayed on the multi-information display, and controlled using switches on the steering wheel.

(Applicable for IS 200t Luxury, IS 200t F SPORT & IS 300h only)

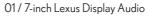


Mark Levinson Audio System

The Mark Levinson Premium Surround Sound System features a compact 12-channel amplifier to drive 15 GreenEdge ultra-high efficiency speakers that generate outstanding output while significantly reducing energy consumption. A 5.1-channel surround system contributes to the high fidelity, concert hall-quality sound. The Auto Volume System automatically adjusts the audio system volume to complement the genre of each song as it is played.

(Applicable for IS 200t F SPORT & IS 300h only)





This system's 8-direction joystick makes for convenient operation of the 7-inch display in the center of the instrument panel.

(Applicable for IS 200t Premium only)



02 / Remote Touch

The IS's user-focused approach to advanced technology is evident in the simple touch control of the Remote Touch, which lets users interact intuitively with the navigation and audio systems on the High Resolution 10.3-inch EMV display with the same ease of use as a computer mouse. Its natural slide operation gives quick response while scrolling maps and doing route searches. (Applicable for IS 200t Luxury, IS 200t F SPORT & IS 300h only)



03 / 2 USB Ports/Mini-jack

The audio system is equipped with two USB ports, one that enables the playing of music on connected USB devices in a number of data formats, including MP3 and WMA (Windows Media Audio), and one that can be used for charging smartphones and other devices.

14

INTERIOR FEATURES



01 / Optitron Meters

The easy-to-read, self-illuminating 2-eye Optitron meters provide vital driving information at a glance. The illumination of the multi-information display in the center of the meters changes color to highlight the drive mode selected. In Eco and Normal Modes, it turns a tranquil blue. Switching to Sport/Sport S or Sport S+ Mode changes the illumination to a vibrant red.



02 / Analog Clock

An understated focal point in the center of the instrument panel, this elegant analog clock expresses the Lexus qualities of simplicity, functionality and precision. The self-illuminating dial plate with contemporary 3-dimensional scales is stylish and refined, ensuring excellent legibility both during the day and at night.



03 / Accent Stitching

The selection of special material for the meter hood and use of accent stitching, such as on the meter hood and knee pads, highlight Lexus craftsmanship and attention to detail. The finish with its single line of accent stitching emphasizes the performance focus of the IS, adding a refined note to its singular sports driving experience.



07 / Quilted Seat Cushions

The renowned Lexus attention to detail, refined through the sport-focused approach of the IS, is evident in the quilted seat cushions. Emphasizing the 3-dimensional feel of the material, they accentuate the dynamic expression of athletic strength and sporty ambience of the interior.



08 / Ventilated Seats

Ventilated seats for the front seats provide individual comfort. They use an integrated blower-type fan that provides quick and powerful performance, pushing air through the seatback and seat cushion to eliminate the humid feeling associated with leather seats.



09 / Leather Steering Wheel

Providing a comfortable grip for sports control, the stylish design features a large circular pad in the center that contrasts with the thin metallic base plate. The prominent Lexus L emblem and quality leather finish add a luxury touch to the IS sports driving experience.



$04\,/\,Electrostatic\,Temperature\,Control\,Switches$

Highlighting the IS's leading-edge credentials, the innovative electrostatic temperature controls located in the center console enable quick and intuitive operation of the air conditioner with the touch of a finger. To optimize individual comfort, temperature settings for the driver and front passenger seats can be set separately.



05 / 60/40 Split, Fold-down Rear Seatbacks

60/40 split, fold-down rear seatbacks combine with the ample trunk space to provide versatile and flexible luggage carrying capacity. The fold-down mechanism makes it easy to fold down one or both sides of the 60/40 split rear seatbacks, to enable the carrying of items approximately 150cm in length.



06 / Trunk Capacity

Balancing exhilarating performance with thoughtful functionality is the hallmark of Lexus. A good example is the intelligent layout of the rear suspension, which contributes to the ample capacity of the trunk, with room for three full-size (9.5-inch) golf bags.



10 / Knee Pads

Complementing the low-set position of the front seats, knee pads on both sides of the center console were carefully shaped and positioned to provide support during sports driving. For the driver, it contributes to a stable and comfortable posture during hard driving, and a soft finishing touch to the snug feeling of the cockpit. (Applicable for IS 200t Luxury, IS 200t F SPORT & IS 300h only)



11 / Power Front Seats

The front seats have 8-way power adjustments to let individuals with a wide range of physiques tailor the optimum position of comfort and support required for focused sports driving. The adjustments include slide, tilt, lifter and recline. The driver's seat also features lumbar support adjustment.



12 / Power Rear Window Sunshade

Power controls for this convenient sunshade make it easy to provide shade and privacy in the rear seats. For a clear field of view when reversing, it automatically retracts when reverse gear is engaged.

(Applicable for IS 200t Luxury, IS 200t F SPORT & IS 300h only)

16 17

SECURELY PREPARED

SAFETY

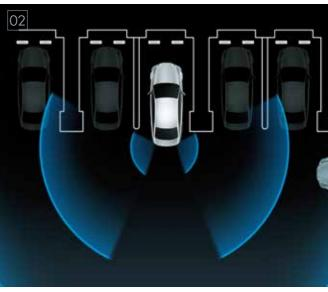
The Lexus IS never compromises in any driving situation.

Only one thing can compete with the sheer performance of the car - uncompromising safety. From integrated Rear Cross Traffic Alert and Blind Spot Monitor systems, to 10 SRS airbags and a Pop Up Hood for pedestrians, nothing is left to chance.



01 / Blind Spot Monitor System (BSM)

One of the advanced safety systems that help drivers feel at home behind the wheel in sports and daily driving, this system uses quasi-millimeter-wave radars mounted in the rear bumper to detect vehicles in adjacent lanes that are not visible in the door mirrors. The moment a vehicle enters this blind spot, the driver is warned by an indicator in the relevant door mirror. (Applicable for IS 200t Luxury, IS 200t F SPORT & IS 300h only)



02 / Rear Cross Traffic Alert (RCTA)

To assist safe reversing, RCTA uses quasi-millimeter-wave radars in the rear bumper to detect approaching vehicles in difficult-to-see areas behind the vehicle. When an approaching vehicle is detected, RCTA alerts the driver using a buzzer and indicator in the relevant door mirror. (Applicable for IS 200t Luxury, IS 200t F SPORT & IS 300h only)



03 / PUH (Pop Up Hood)

The innovative PUH provides pedestrian protection in the event of a frontal collision, and at the same time enables a sporty design with a low hood line. When the sensors mounted in the front bumper determine that the vehicle has collided with a pedestrian, the hood instantly pops up to create a space to absorb the impact force.



04 / Ten SRS airbags

The IS features ten SRS airbags together with pretensioners and force limiters of the front seatbelts. The front occupants are protected by dual-stage SRS driver airbag, dual-stage SRS front passenger airbag, SRS knee airbags and SRS side airbags. SRS curtain shield airbags cover the front and rear door windows.*

*The SRS airbags are supplemental devices to be used with the seatbelts. The driver and all passengers in the vehicle must wear their seatbelts properly at all times. Never install a rear-facing Child Restraint System (CRS) on the front passenger's seat. For a forward-facing CRS, it is recommended you use it in the rear seats. Please do not use accessories for the seats which cover the parts where the SRS side airbags should inflate. Such accessories may prevent the SRS side airbags from activating correctly, causing serious injury (Lexus genuine seat covers are specifically designed for models equipped with the SRS side airbags. To find out about availability in your area, please inquire at your local dealer). The photo shows all the SRS airbags activated for display purposes only (the SRS side and curtain shield airbags only inflate on the side of the collision in an actual accident). For details on these and other important safety features, be sure to read the Owner's Manual carefully.

Image may vary from local specifications.

F SPORT

EXCLUSIVE PRECISION

F SPORT

The Lexus IS can take next-level sportiness up

Step into a world of greater performance with Adaptive Variable Suspension, full-faced mesh grille and interior upgrades like eye-catching LFA-inspired gauges and bolstered sport seats. Even the trimmings and exterior color get an F SPORT only option.










Acclaim perfection: Exhilaration unites body and soul. Every part plays its role in forging an assured harmony in motion.

Images may vary from local specifications.





01/F SPORT Exclusive Suspension

The F SPORT suspension was designed to deliver damping characteristics that suit sports driving sensibilities, giving a natural feeling in response to the road conditions and vehicle behavior. To achieve this, exclusive tuning was made to both the double wishbone front suspension and multi-link rear suspension, including the coil springs, shock absorbers and other components, together with the EPS. In addition, AVS intelligently controls the damping force of the shock absorbers on all four wheels in response to driver input and road surface conditions, helping to achieve natural smooth changes in vehicle behavior.*

* EPS: Electric Power Steering. AVS: Adaptive Variable Suspension.



02 / Exclusive Front Bumper & Grille The bold aggressive face of the F SPORT package with dramatic 'spindle grille' exudes high performance. The exclusive grille design has a high pinch point, changing mesh shape from top to bottom, and large lower grille which, supercar, marking this F SPORT as a direct together with brake ducts in the front bumper, draws in large volumes of air for cooling.



03 / 18-inch Aluminum Wheels From the road up, the F SPORT package aggressively states its intent. The exclusive F SPORT wheels feature a taut Y-shape spoke design that originated in the Lexus LFA inheritor of the LFA bloodline, and powerfully expressing its performance characteristics.



04 / F SPORT Emblem The F SPORT emblems on the front fenders confirm the sports driving heritage of the F SPORT and highlight its motorsport-inspired DNA, seen in the aggressive design influences and advanced sports driving features such as the exclusive meter and wheels inherited directly



01 / F SPORT Instrument Panel

A highlight of the sports-focused driving environment, the exclusive 3-spoke F SPORT steering wheel was designed for precise sporting control. Close attention was paid to the cross section shape for excellent feel and grip in the driver's hands, and is complemented by the dimpled leather finish. Integrated



02 / F SPORT Exclusive Meter/Multi-information Display

A sophisticated instrumentation interface brings the driver and the IS together for a dynamic sports driving experience. The innovative meter is a direct evolution of the groundbreaking design and functionality of the meter in the Lexus LFA. The single dial takes center stage with a combination of Lexus sophistication and cutting-edge precision. In addition to showing information in a clear and logical manner, the meter ring display changes to reflect the drive mode selected. When the driver activates the multi-information system, the ring slides to the side to display additional information including a turbo boost meter with oil temperature and pressure gauges.

Note: The photo of the multi-information display shows a readout for the IS 200t only.



03 / F SPORT Front Seats

innovative 'integrated foaming' process that firmly attaches the internal foam to the seat upholstery, eliminating wrinkles and movement of the excellent holding performance under the lateral G forces of sports driving, as well as refined comfort.




04 / Wedge Metal Trim

The low-set front sports seats were made using an The F SPORT expression of the Lexus design philosophy of 'Intriguing Elegance', seen in the refined finish throughout the cabin, is exemplified by the exclusive trim. The thinly machined metal film is finished with a fine 3D-patterned surface, creating a sophisticated visual depth that adds a subtle sporting aura to the interior.



05 / F SPORT Shift Lever

Embodying a keen focus on sports driving pleasure, the exclusive shift lever highlights the desire for both sports precision - realized in the short stroke of the shift lever and rounded easy-to-grip shape of the shift knob that supports bright silver and dimpled leather finish of the shift



06 / Aluminum Pedals

The aluminum pedals highlight the strong influence of motorsport design heritage in the development of the F SPORT package. The drilled metal pedals with rubber insets to prevent slipping, give a bold dynamic to the feeling of sporting control.



07 / Exclusive Scuff Plates

Refined details throughout the cabin project an aggressive image of sports performance, providing deft touches that enhance the F SPORT driving experience. One example is the black Lexus logo inscribed in the scuff plates that ignites your expectations the moment you open the door.

HYBRID TECHNOLOGY (IS 300h)

EFFORTLESS EFFICIENCY

HYBRID

The Lexus IS tackles emissions as hard as it tackles the curves.

The best of both worlds is truly attainable with a little help from Lexus Hybrid Drive technology. Together with regenerative braking, a compact battery pack and intelligent valve timing control, eco-friendly driving is achieved without sacrificing power.



Hybrid System

Giving you the best of both worlds, dynamic sports driving and exceptional environmental performance, the Lexus Hybrid Drive intelligently combines the power of a highly-efficient 2.5-liter, 4-cylinder Atkinson Cycle gasoline engine, with the electric power from a high-output motor to provide a beautifully smooth and balanced drive.

THE **POWER OF**

Image may vary from local specifications.

HYBRID TECHNOLOGY (IS 300h)



Rear Styling

The lower rear bumper was designed specifically for hybrid models. The unique bumper design conceals the dual tailpipes, further contributing to the distinctive hybrid identity.



01/2.5-liter 4-cylinder Engine

Designed exclusively for hybrid models, this 2.5-liter Atkinson Cycle engine integrates advanced technologies that include a D-4S fuel injection system and Dual VVT-i, enabling it to generate high power output together with excellent fuel efficiency. It also contributes to the deep quiet in the cabin which is a Lexus hallmark.*





02 / Power Control Unit

The brain of the Lexus Hybrid Drive, it optimizes control of DC electricity from the battery and AC electricity for driving the motor and generator. It also boosts battery voltage for extracting maximum power from the motor and generator. Integrating the unit with the DC-DC converter contributes to its compact form, and enhances available space in the trunk.



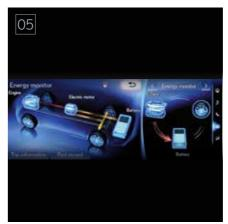
03 / Compact Battery

The compact form of the battery pack enables installation under the trunk space deck, contributing to the ample space. The use of advanced materials and optimal layout of components contribute to excellent cooling performance and quietness. Strategic structural reinforcements around the battery help ensure safety performance.



04 / ASC (Active Sound Control)

To provide the driver with feedback and enhance hybrid driving pleasure, in response to accelerator pedal or paddle shift switch operation, this system complements the sound of the engine with an electronic engine acceleration and deceleration sound from an exclusive speaker, even when the engine is not running.



05 / Regenerative Braking

The intelligent energy efficiency of the hybrid system is exemplified by the regenerative brake system. It activates the motor as a generator while decelerating and braking, converting the moving vehicle's kinetic energy into electric energy and using it to charge the battery.



06 / Hybrid System Indicator

To help support eco-friendly driving, which is determined by the combined output of motor and engine, the indicator displays the real time status of the hybrid system output and regeneration in areas that show 'Charge', 'Eco' and 'Power' operation.

THE **POWER OF**



 28

SPECIFICATIONS

ENGINE		IS 200t Premium	IS 200t Luxury	IS 200t F SPORT	IS 300h	
Туре		In-line	In-line 4, 16-valve, Twin-scroll Turbo Charger			
Displacement	СС		1,998		2,494	
Bore & Stroke	mm		86.0 x 86.0			
Compression Ratio		10.0 : 1			13.0 : 1	
Max. Output	hp / rpm		241 / 5,800			
Max. Torque	Nm/rpm		350 / 1,650 - 4,400		221 / 4,200 - 5,400	
Acceleration 0-100km/h	sec		7.0		8.5	
Top Speed	km/h	230		200		
Auto Start / Stop System		With		With (Hybrid Eco Start / Stop)		
Drive Wheels		Rear Wheel Drive				

kW (hp)	-	164 kW (220 hp)
Max. Output	-	105 kW
Max. Torque	-	300 Nm
V	-	650
Туре	-	NiMH
Modules	-	192 cells
	Max. Output Max. Torque V Type	Max. Output – Max. Torque – V – Type –

CHASSIS							
Transmission		3	8-speed Sport Direct Shift A/T				
Suspension	Front		Double Wishbone	,			
	Rear		Multi-link				
Adaptive Suspension		Wit	nout With	Without			
Brakes	Front		Ventilated Disc				
	Rear		Ventilated Disc				
Stabilizer Bar	Front		With				
	Rear		With				
Front Performance R	od		With				
Active Sound Contro	ol (ASC)		Without	With			
Steering Gear Type			Rack & Pinion				
Power Steering Type			EPS				
Tires		225/45 R17	225/40 R18 (Front) + 255/35 R18 (Rear)	225/45 R17 (Runflat)			
Spare Tire			Temporary Tire				
Wheels		17" Alloy	18" Alloy	17" Alloy			

DIMENSIONS & WEIGH	Т						
Overall	Length	mm	4,680				
	Width	mm	1,810				
	Height	mm	1,430				
	Wheelbase	mm	2,800				
Tread	Front	mm	1,535				
	Rear	mm	1,550	1,540	1,550		
Curb Weight		kg	1,620		1,635		
Gross Vehicle Weight		kg	2,125		2,145		
Boot Capacity Liter		480 450					
Fuel Tank Capacity Liter		66					
Min. Turning Radius m		5.2					

EVIEDIOD							
EXTERIOR	т		C. LIED	Michien			
Headlamps	Туре		Single LED	Multiple LED			
	Auto-leveling		With				
	Washer		With				
LED Daytime Running Lamps			With				
Rear Combination Lamps			Full LED				
Rear Fog Lamp			With				
Wipers	Rain Sensor	Without	Without				
	Intermittent Wipers		With				
Dual Outlet Chrome Exhaust Tips			With Concealed				
Smart Entry System			With				
Side Mirrors		Electric Fold (Heater)	Electric Fold (Heater) Auto Fold (Electro Chromic, Heater & Memory)				

INTERIOR		IS 200t Premium	IS 200t Luxury	IS 200t F SPORT	IS 300h			
Finishing		Film & Leather	Wood & Leather	Metal Film & Leather	Wood & Leather			
Steering	Туре	3-spoke, Leather	3-spoke, Leather	3-spoke, Leather (F SPORT)	3-spoke, Leather			
	Adjustment		Power Til	t & Telescopic				
Multi-Function Switches			V	/ith				
	Paddle Shift		V	/ith				
Push Start Ignition	1		V	/ith				
F SPORT Combination	n Meter	Wit	thout	With	Without			
Multi Information Disp	lay (MID)		V	/ith				
Cruise Control			V	/ith				
Air Conditioner	Zone	Dual-Zone Automatic Climate Control						
	Rear Vents		V	/ith				
Inside Rear View Mirro	or	Manual		Electro Chromic				
Lamps	Front Personal Lamp		V	/ith				
	Rear Personal Lamp		W	/ith				
	Luggage Room Lamp		V	/ith				
	Glove Box Lamp			/ith				
	Front Door Courtesy Lamp			/ith				
Sun Visors			With Mirror, Lar	mp, Ticket Holder				
Pedals		No	rmal	Aluminum	Normal			
Power Rear Sunshade		Without	IIIai	With	INOITHAL			
Parking Brake		VVIIIIOUI	Foot Pa					
Power Window			Foot Pedal Type					
Analog Clock		With (Auto Up & Down) With						
Audio System	-		Levus Premium Audio 10-Speaker In-Dash 1 DVD Mark Levinson Premium Sur					
			In-Dash1DVD					
Screen Display		7" LDA 10.3" EMV						
External Audio Termin	al	2 USB Ports and AUX						
Seats	Material	Smooth Leather						
	Front Driver	10-way Power Seat 10-way Power Seat with Memory						
	Passenger	8-way Power Seat						
	Ventilation & Heater	With						
	Back Pocket		Driver & Passenger					
	Rear Type	60:40 Split Folding						
	Center Armrest		V	/ith				
Shift Lever/Knob			Lea	ather				
Drive Mode Selector		ECO/NOR	MAL / SPORT	ECO/NORMAL/ SPORT/SPORTS+/ CUSTOMIZE	ECO / NORMAL / SPORT / EV			
Navigation System		Without		With	1			
Bluetooth			V	/ith				
SAFETY								
(Active)								
Vehicle Dynamic Integrated Management (VDIM)		With						
Anti-lock Braking System (ABS)		With						
Electronic Brake-force Distribution (EBD)		With						
Brake Assist (BA)		With						
Vehicle Stability Control System (VSC)		With						
Traction Control (TRC)		With						
Emergency Stop Signal (ESS)		With						
Hill-start Assist Control (HAC)								
Tire Pressure Warning System (TPWS)		With						
	Rear Cross Traffic Alert (BSM & RCTA)	With With						
	, , , , , , , , , , , , , , , , , , , ,	VVILIOUL	14	/ith				
Parking Sensor (Front & Rear)			V	7101				

31

SPECIFICATIONS

SAFETY		IS 200t Premium	IS 200t Luxury	IS 200t F SPORT	IS 300h			
(Passive)								
SRS Airbag			10 (With Rear Side Airbags)					
Reverse Camera		Without		With				
Speed Auto Central Locking			With					
Seatbelts	Front		3 Point ELR with Pretensioner & Force Limiter					
	Rear	3 P	3 Point ELR (with Pretensioner & Force Limiter for Outboard Seats)					
ISOFIX			With (Rear)					
SECURITY								
Alarm System			Immobilizer & Intrusion Sensor					









OWNING A LEXUS IS A JOURNEY IN ITSELF, ONE THAT IS JUDGED NOT BY MILEAGE BUT BY THE COUNTLESS PRICELESS MOMENTS.

BEGIN YOUR JOURNEY THE RIGHT WAY WITH QUALITY SERVICES DESIGNED TO ENHANCE YOUR LEXUS EXPERIENCE.





LEXUS believes that perfection lies in the details. When you purchase a LEXUS, you will experience service like no other. LEXUS CAPITAL offers you flexible financial services that enable you to be in full control of your finances, as always. Applying for financing can be handled quickly and conveniently at all LEXUS showrooms.

LEXUS ASSIST is a 24-hour roadside assistance service provided by LEXUS. You're assured of reliable assistance via this exclusive program aimed at creating a hassle-free driving experience.



the third party.

INSURANCE

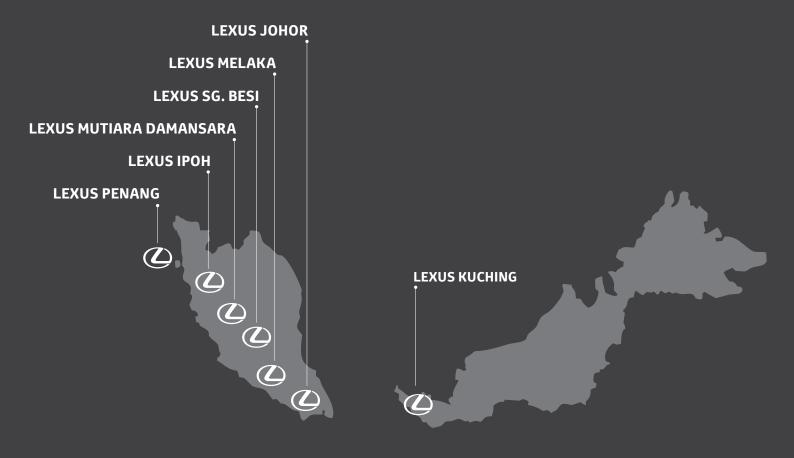


by LEXUS to provide LEXUS owners with tailored insurance coverage for damages to the owner's vehicle as well as any liabilities incurred by

LEXUS INSURANCE is a comprehensive motor insurance packaged LEXUS ACCESS is a comprehensive vehicle leasing program designed to bring you even closer to driving a LEXUS. Complementing our Flexi Plan and Islamic Financing Plan, LEXUS ACCESS offers you yet another option to experience the perfection embodied by a LEXUS.



- LEXUS MALAYSIA, a division of UMW Toyota Motor Sdn. Bhd. reserves the right to alter any details of specifications and equipment without notice. Details of specifications and equipment are also subject to change to suit local condition
- · Vehicle, equipment and specifications pictured in this catalog may vary from models available locally.
- $\bullet \ \ \text{Vehicle body and accessory colors might differ slightly from the printed photos in the leaflet.}$
- 5-years warranty from the date of first registration with unlimited mileage. Terms and conditions apply.



LEXUS MUTIARA DAMANSARA No. 6, Jalan PJU 7/2, Mutiara Damansara, 47800 Petaling Jaya, Selangor. Tel: 03-7710 5655.

LEXUS SUNGAI BESI No. 314, Jalan Sungai Besi, 57100 Kuala Lumpur. Tel: 03-9222 2268.

LEXUS PENANG No. 26, Jalan Sultan Ahmad Shah, 10050 Pulau Pinang. Tel: 04-250 3888.

LEXUS IPOH No. 91, Jalan Tunku Abdul Rahman (Jalan Kuala Kangsar), 30010 Ipoh, Perak. Tel: 05-506 6688.

 $\textbf{LEXUS MELAKA} \ \text{No. 2A, Jalan Autocity 6, Persiaran Autocity, } 75450 \ \text{Ayer Keroh, Melaka. Tel: 06-233 0088.}$

 $\textbf{LEXUS JOHOR} \ No.\ 77, \ Jalan\ Geroda\ 1,\ Off\ Jalan\ Cenderawasih,\ Larkin,\ 80350\ Johor\ Bahru,\ Johor.\ Tel:\ 07-233\ 7777.$

 $\textbf{LEXUS KUCHING} \ Lot \ 12648, Block \ 16, KCLD, Jalan \ Datuk \ Tawi \ Sli, 93250 \ Kuching, Sarawak. \ Tel: 082-466199.$

Toll Free Line: 1-800-88-53987 (Monday - Friday, 8.00am - 5.30pm)



Graphite Black GF (223)



Sonic Titanium (1J7)



White Nova GF (083) *Exclusive for F SPORT only



Platinum Silver (1J4)



Madder Red (3T2)



Sonic Quartz (085) *Not applicable for F SPORT



Heat Blue CL (8X1)
*Exclusive for F SPORT only

EXTERIOR COLOR	CODE	IS 200t Premium	IS 200t Luxury	IS 200t F SPORT	IS 300h
White Nova GF	083	_	_	•	_
Sonic Titanium	1J7	•	•	•	•
Sonic Quartz	085	•	•	_	•
Platinum Silver	1J4	•	•	•	•
Heat Blue CL	8X1	_	_	•	_
Madder Red	3T2	•	•	•	•
Graphite Black GF	223	•	•	•	•

INTERIOR COLORS

(SMOOTH LEATHER)



Chateau



Black



Noble Brown



Laser Line Wood



Black Metallic



Dark Rose (F SPORT package)



Black (F SPORT package)



Wedge Metal (F SPORT package)

MATERIAL	CODE	IS 200t Premium	IS 200t Luxury	IS 200t F SPORT	IS 300h
Leather Type	_	Smooth	Smooth	Smooth	Smooth
INTERIOR / TRIM COLOR					
Black / Black Metallic	24/21	•			_
Chateau / Black Metallic	11	•	_	_	_
Chateau / Laser Line Wood	12	_	•	_	•
Black / Laser Line Wood	22	_	•	_	•
Noble Brown / Laser Line Wood	42	_	•	_	•
Black / Wedge Metal	23/25	_	_	•	_
Dark Rose / Wedge Metal	33/35	_	_	•	_